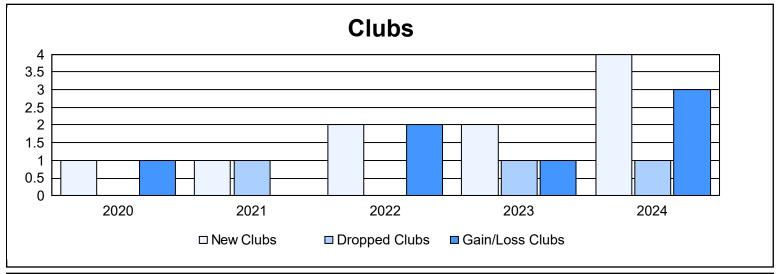
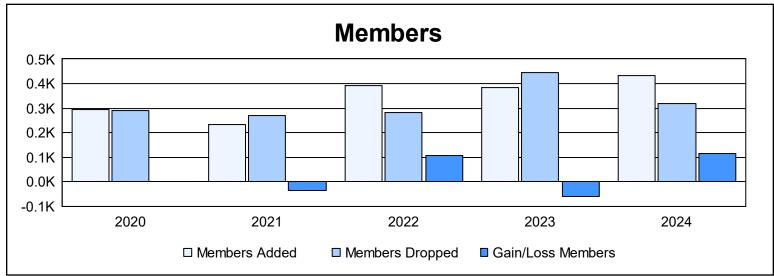
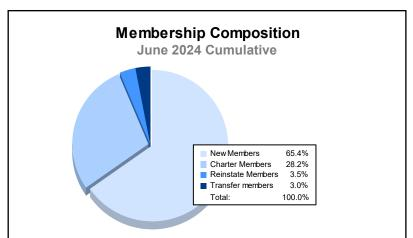
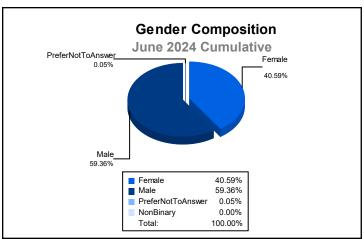
District 2 X1 As of June 2024 Cumulative

Year	New Clubs	Dropped Clubs	Gain/ Loss Clubs	New Members	Charter Members	Reinstate Members	Transfer Members	Total Member Added	Total Members Dropped	Gain/ Loss Members
2019-2020	1	0	1	237	25	20	11	293	290	3
2020-2021	1	1	0	190	28	8	8	234	270	-36
2021-2022	2	0	2	319	57	9	7	392	284	108
2022-2023	2	1	1	272	61	21	29	383	444	-61
2023-2024	4	1	3	283	122	15	13	433	318	115
Average	2	1	1	260	59	15	14	347	321	26









MBR0065 Page 2 of 2 8/14/2024 5:22:59PM